



ENVIRONMENTAL PRODUCT DECLARATION

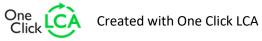
IN ACCORDANCE WITH EN 15804+A2 & ISO 14025 / ISO 21930

Undercut Anchor HDA-P(F) / HDA-T(F)
Hilti AG



EPD HUB, HUB-3231

Published on 27.04.2025, last updated on 27.04.2025, valid until 26.04.2030









GENERAL INFORMATION

MANUFACTURER

| Manufacturer | Hilti AG |
|------------------------|--|
| Address | Feldkircherstrasse 100, 9494 Schaan, Liechtenstein |
| Contact Details | sustainability@hilti.com |
| Website | www.hilti.group |

EPD STANDARDS. SCOPE AND VERIFICATION

| EI D STANDARDS, SCOTE AND VERMICATION | | | | | | | | | |
|---------------------------------------|---|--|--|--|--|--|--|--|--|
| Program Operator | EPD Hub, hub@epdhub.com | | | | | | | | |
| Reference Standard | EN 15804+A2:2019 and ISO 14025 | | | | | | | | |
| PCR | EPD Hub Core PCR Version 1.1, 5 Dec 2023 | | | | | | | | |
| Sector | Construction product | | | | | | | | |
| Category of EPD | Third party verified EPD | | | | | | | | |
| Parent EPD Number | N/A | | | | | | | | |
| Scope of the EPD | Cradle to gate with options, A4-A5, and modules C1-C4, D | | | | | | | | |
| EPD Author | Rhomberg Marielle | | | | | | | | |
| EPD verification | Independent verification of this EPD and data, according to ISO 14025: ☐ Internal verification ☐ External verification | | | | | | | | |
| EPD Verifier | Sarah Curpen, as an authorized verifier acting for EPD Hub Limited. | | | | | | | | |

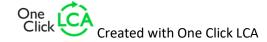
The manufacturer has the sole ownership, liability, and responsibility for the EPD. EPDs within the same product category but from different programs may not be comparable. EPDs of construction products may not be comparable if they do not comply with EN 15804 and if they are not compared in a building context.

PRODUCT

| Product Name | Undercut anchor HDA-P M10x100/20 |
|-----------------------------------|----------------------------------|
| Additional labels | N/A |
| Product reference | 331544 |
| Place of Production | Liechtenstein, Germany, Hungary |
| Period for data VP-013 | 01/01/2023 – 31/12/2023 |
| Averaging in EPD VP-024-C | Multiple products |
| Variation in GWP-fossil for A1-A3 | 1 % |

ENVIRONMENTAL DATA SUMMARY

| Declared Unit | 1 kg |
|---------------------------------|----------|
| Declared Unit Mass | 1 kg |
| GWP-fossil, A1-A3 (kgCO₂e) | 2,00E+01 |
| GWP-total, A1-A3 (kgCO₂e) | 1,98E+01 |
| Secondary Material, Inputs (%) | 22,2 |
| Secondary Material, Outputs (%) | 0 |
| Total Energy Use, A1-A3 (kWh) | 152 |
| Net Freshwater Use, A1-A3 (m³) | 0,22 |







PRODUCT AND MANUFACTURER

ABOUT THE MANUFACTURER

The Hilti Group supplies the worldwide construction and energy industries with technologically leading products, systems, software and services. With about 34,000 team members in over 120 countries the company stands for direct customer relationships, quality and innovation. Hilti generated annual sales of more than CHF 6.5 billion in 2023. The headquarters of the Hilti Group have been located in Schaan, Liechtenstein, since its founding in 1941. The company is privately owned by the Martin Hilti Family Trust, which ensures its long-term continuity. The Hilti Group's purpose is making construction better, based on a passionate and inclusive global team and a caring and performance-oriented culture.

PRODUCT DESCRIPTION

HDA is a high-performance self-undercutting anchor used to resist static and seismic structural loads in the construction industry (commercial, industrial, energy, infrastructure, etc.). The HDA-P/T carbon steel are variants of the HDA family described further in this report. For the placing of the product on the market in the European Union European Free Trade Association EU/EFTA) (with the exception of Switzerland) Regulation (EU) No. 305/2011 (CPR) applies. The product needs a declaration of performance taking into consideration the following European Technical Approval ETA-99/0009 assessed based on EAD 330232-01-0601 Mechanical fasteners for use in concrete. For the application and use the respective national provisions apply. The Hilti HDA anchor is a self-undercutting anchor made of carbon steel which is installed using a system consisting of a stop-drill bit and setting tool.

Further information can be found at www.hilti.com.

PRODUCT RAW MATERIAL MAIN COMPOSITION

| Raw material category | Amount, mass % | Material origin |
|-----------------------|----------------|----------------------------|
| Metals | 100 | Hungary, Germany, China |
| Minerals | - | - |
| Fossil materials | - | - |
| Bio-based materials | - | - |

BIOGENIC CARBON CONTENT

Product's biogenic carbon content at the factory gate

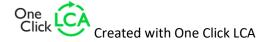
| Biogenic Carbon Content in Product, kg | 0 |
|--|--------|
| Biogenic Carbon Content in Packaging, kg | 0.0452 |

FUNCTIONAL UNIT AND SERVICE LIFE

| Declared Unit | 1 kg |
|------------------------|--|
| Mass per Declared Unit | 1 kg |
| Functional Unit | 1 kg Zinc coated heavy duty expansion anchor |
| Reference Service Life | 50 |

SUBSTANCES, REACH - VERY HIGH CONCERN

The product does not contain any REACH SVHC substances in amounts greater than 0,1 % (1000 ppm).







PRODUCT LIFE-CYCLE

SYSTEM BOUNDARY

This EPD covers the life-cycle modules listed in the following table.

| Prod | Product stage | | | Assembly stage | | Use stage End of lif | | | | | | | fe sta | ige | Beyond the system boundaries | | | |
|---------------|---------------|---------------|-----------|----------------|-----|----------------------|--------|-------------|---------------|------------------------|-----------------------|----------------------------|-----------|------------------|------------------------------------|-------|----------|-----------|
| A1 | A2 | А3 | A4 | A5 | В1 | В2 | В3 | В4 | В5 | В6 | В7 | C1 | C2 | С3 | C4 | | D | |
| × | × | × | × | × | MND | MND | MND | MND | MND | MND | MND | × | × | × | × | | × | |
| Raw materials | Transport | Manufacturing | Transport | Assembly | Use | Maintenance | Repair | Replacement | Refurbishment | Operational energy use | Operational water use | Deconstruction/ demolition | Transport | Waste processing | Disposal | Reuse | Recovery | Recycling |

Modules not declared = MND. Modules not relevant = MNR

MANUFACTURING AND PACKAGING (A1-A3)

The environmental impacts considered for the product stage cover the manufacturing of raw materials used in the production as well as packaging materials and other ancillary materials. Also, fuels used by machines, and handling of waste formed in the production processes at the manufacturing facilities are included in this stage. The study also considers the material losses occurring during the manufacturing processes as well as losses during electricity transmission.

The anchor raw materials are galvanized carbon steel and plastic. The carbon steel anchor rod is produced at Hilti's manufacturing site in Schaan,

Liechtenstein and transported by lorry to Hilti's manufacturing site in Kecskemét, Hungary. The carbon steel pipe for the sleeve is sourced from an external supplier in Germany, processed, and transported by lorry to Kecskemét, Hungary. The carbon steel hard metal tip for the sleeve is sourced from Luxembourg, processed, and then transported to Kecskemét by lorry. The plastic ring and plastic cap as well as the galvanized carbon steel nut and washer are sourced from Germany and transported to Hungary by lorry.

At Hilti's manufacturing site in Schaan, Liechtenstein, the wire undergoes thread rolling and zinc coating. At Hilti's manufacturing site in Kecskemét, Hungary, the pipe is machined. The hard metal tip is then attached, and the sleeve undergoes carbide fitting and zinc coating. Then, the anchor rod, sleeve, ring, and cap are assembled. During the following automated packaging, the final anchor is wrapped in plastic foil, and the nut and washer are packed separately in individual plastic bags. The fully packaged anchor is then placed into the sales box, along with the nut and washer in the plastic bags. Sales boxes are further packed into export boxes. The sales and export boxes are made of 68% recycled cardboard, and each box is labelled accordingly. Faulty parts and steel waste generated during production

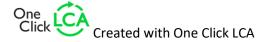
100% of the total steel is carbon steel, produced via blast oxygen furnace (BOF), with recycled material of 20%. Based on the most comprehensive market information and internal evaluations available, the recycled content is approximately 30% pre-consumer and 70% post-consumer material.

| Steel Type | Weight | Recycled Material | Steel Source | Recycled Content | Pre- Consumer | Post- Consumer | |
|------------|--------|----------------------|-----------------|---------------------|------------------|-------------------|--|
| Carbon | 100% | 20% | BOF | 20% | 6% | 14% | |
| Stainless | - | - | - | - | - | - | |

Notes:

Recycled Material refers to the % of recycled material in the steel type
Recycled Content refers to the % contribution of recycled material to the total product
Recycled Content = (% Weight) x (% Recycled Material)

Pre-/Post Consumer = (% Recycled Content) × (% Pre- or Post-Consumer Share, 30% or 70%)







TRANSPORT AND INSTALLATION (A4-A5)

Transportation impacts occurred from final products delivery to construction site (A4) cover fuel direct exhaust emissions, environmental impacts of fuel production, as well as related infrastructure emissions.

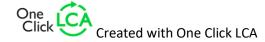
Anchors from the Kecskemét production site in Hungary are shipped via container to the HILTI logistics center in Nendeln, Liechtenstein, and then distributed to HILTI centers worldwide. Transportation follows either a lorry–sea freight–lorry route or lorry-only. Distances are weighted averages based on 2024 sales data, with minimal impact on results. At installation, packaging waste consists of cardboard and pallets. It is assumed that 100% of cardboard is recycled, while 70% of wooden pallets are incinerated with energy recovery and 30% are recycled. Waste treatment distances average 50 km, and energy use during anchor installation is considered negligible.

PRODUCT USE AND MAINTENANCE (B1-B7)

No emissions during lifecycle. Air, soil, and water impacts during the use phase have not been studied.

PRODUCT END OF LIFE (C1-C4, D)

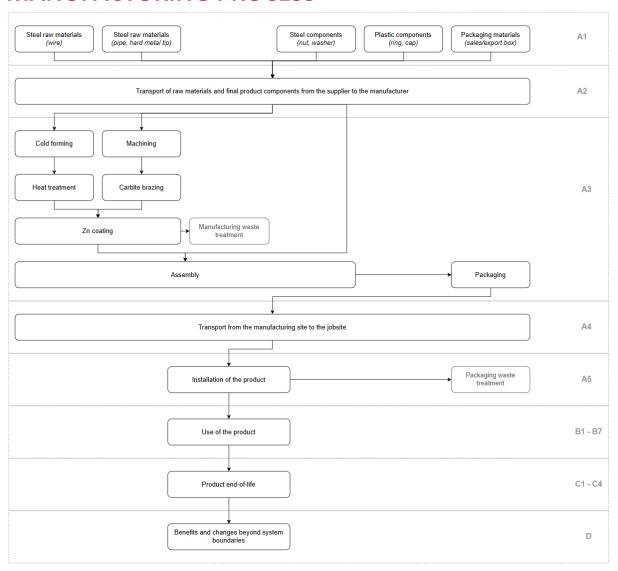
At the end of its lifecycle, the product will be dismantled along with the building and separated using magnets. Based on studies from worldsteel.org, an 85% recycling rate is assumed, with the remaining 15% expected to be landfilled. Waste treatment distances are generally assumed to be 50 km. Energy consumption for demolition is considered negligible. Module D includes benefits from recycling the product and packaging materials.

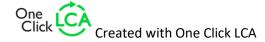






MANUFACTURING PROCESS









LIFE-CYCLE ASSESSMENT

CUT-OFF CRITERIA

The study does not exclude any modules or processes which are stated mandatory in the reference standard and the applied PCR. The study does not exclude any hazardous materials or substances. The study includes all major raw material and energy consumption. All inputs and outputs of the unit processes, for which data is available for, are included in the calculation. There is no neglected unit process more than 1% of total mass or energy flows. The module specific total neglected input and output flows also do not exceed 5% of energy usage or mass.

ALLOCATION, ESTIMATES AND ASSUMPTIONS

Allocation is required if some material, energy, and waste data cannot be measured separately for the product under investigation. All allocations are done as per the reference standards and the applied PCR. In this study, allocation has been done in the following ways:

| Data Type | Allocation |
|--------------------------------|-----------------------------|
| Raw Materials | No allocation |
| Packaging Materials | Allocated by mass or volume |
| Ancillary Materials | Allocated by mass or volume |
| Manufacturing Energy and Waste | Allocated by mass or volume |

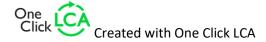
AVERAGES AND VARIABILITY

| Type of Average | Multiple products |
|-----------------------------------|------------------------|
| Averaging Method | Representative product |
| Variation in GWP-fossil for A1-A3 | 1 % |

The averaging of products is calculated based on a mid size product which is also the bestselling one, the smallest and the biggest version. All products are identical except length and diameter

LCA SOFTWARE AND BIBLIOGRAPHY

This EPD has been created using One Click LCA EPD Generator. The LCA and EPD have been prepared according to the reference standards and ISO 14040/14044. The EPD Generator uses Ecoinvent v3.8, Plastics Europe, Federal LCA Commons and One Click LCA databases as sources of environmental data.





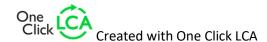


ENVIRONMENTAL IMPACT DATA

CORE ENVIRONMENTAL IMPACT INDICATORS – EN 15804+A2, PEF

| Impact category | Unit | A1 | A2 | А3 | A1-A3 | A4 | A5 | B1 | B2 | В3 | В4 | В5 | В6 | В7 | C1 | C2 | С3 | C4 | D |
|--------------------------------------|-------------------------|----------|----------|-----------|-----------|----------|----------|-----|-----|-----|-----|-----|-----|-----|----------|----------|----------|----------|-----------|
| GWP – total ¹⁾ | kg CO₂e | 2,73E+00 | 2,18E-01 | 1,69E+01 | 1,98E+01 | 2,20E-01 | 1,69E-01 | MND | 0,00E+00 | 8,68E-03 | 1,85E-02 | 1,48E-03 | -6,40E-01 |
| GWP – fossil | kg CO₂e | 2,72E+00 | 2,18E-01 | 1,70E+01 | 2,00E+01 | 2,20E-01 | 3,82E-03 | MND | 0,00E+00 | 8,68E-03 | 1,85E-02 | 1,48E-03 | -6,41E-01 |
| GWP – biogenic | kg CO₂e | 1,69E-04 | 1,03E-07 | -1,55E-01 | -1,55E-01 | 0,00E+00 | 1,65E-01 | MND | 0,00E+00 | 0,00E+00 | 0,00E+00 | 0,00E+00 | 0,00E+00 |
| GWP – LULUC | kg CO₂e | 8,64E-03 | 9,38E-05 | 2,99E-03 | 1,17E-02 | 1,34E-04 | 4,46E-06 | MND | 0,00E+00 | 3,54E-06 | 2,43E-05 | 7,51E-07 | 6,96E-04 |
| Ozone depletion pot. | kg CFC- ₁₁ e | 1,27E-07 | 4,76E-08 | 5,67E-07 | 7,42E-07 | 4,56E-08 | 3,88E-10 | MND | 0,00E+00 | 1,91E-09 | 2,29E-09 | 3,32E-10 | -2,06E-08 |
| Acidification potential | mol H⁺e | 1,31E-02 | 1,35E-03 | 7,37E-02 | 8,82E-02 | 4,78E-03 | 2,26E-05 | MND | 0,00E+00 | 3,59E-05 | 2,35E-04 | 7,73E-06 | -2,56E-03 |
| EP-freshwater ²⁾ | kg Pe | 1,55E-04 | 1,76E-06 | 2,45E-03 | 2,60E-03 | 1,19E-06 | 5,12E-08 | MND | 0,00E+00 | 7,32E-08 | 9,94E-07 | 8,57E-09 | -5,74E-06 |
| EP-marine | kg Ne | 2,36E-03 | 3,70E-04 | 9,46E-03 | 1,22E-02 | 1,19E-03 | 8,27E-06 | MND | 0,00E+00 | 1,05E-05 | 4,97E-05 | 2,81E-06 | -5,17E-05 |
| EP-terrestrial | mol Ne | 3,38E-02 | 4,09E-03 | 1,03E-01 | 1,41E-01 | 1,32E-02 | 9,53E-05 | MND | 0,00E+00 | 1,15E-04 | 5,75E-04 | 2,95E-05 | -6,76E-03 |
| POCP ("smog") ³) | kg NMVOCe | 1,10E-02 | 1,18E-03 | 2,97E-02 | 4,19E-02 | 3,48E-03 | 2,56E-05 | MND | 0,00E+00 | 3,51E-05 | 1,58E-04 | 8,73E-06 | -3,58E-03 |
| ADP-minerals & metals ⁴) | kg Sbe | 4,33E-05 | 7,24E-07 | 5,74E-05 | 1,02E-04 | 4,80E-07 | 2,84E-08 | MND | 0,00E+00 | 3,02E-08 | 2,50E-06 | 1,94E-09 | -1,91E-05 |
| ADP-fossil resources | MJ | 2,77E+01 | 3,12E+00 | 4,44E+02 | 4,75E+02 | 2,93E+00 | 3,37E-02 | MND | 0,00E+00 | 1,26E-01 | 2,51E-01 | 2,26E-02 | -5,40E+00 |
| Water use ⁵⁾ | m³e depr. | 1,35E+00 | 1,34E-02 | 5,74E+00 | 7,10E+00 | 1,04E-02 | 1,40E-03 | MND | 0,00E+00 | 5,50E-04 | 4,87E-03 | 7,80E-05 | 2,42E-01 |

¹⁾ GWP = Global Warming Potential; 2) EP = Eutrophication potential. Required characterisation method and data are in kg P-eq. Multiply by 3,07 to get PO4e; 3) POCP = Photochemical ozone formation; 4) ADP = Abiotic depletion potential; 5) EN 15804+A2 disclaimer for Abiotic depletion and Water use and optional indicators except Particulate matter and Ionizing radiation, human health. The results of these environmental impact indicators shall be used with care as the uncertainties on these results are high or as there is limited experience with the indicator.







ADDITIONAL (OPTIONAL) ENVIRONMENTAL IMPACT INDICATORS – EN 15804+A2, PEF

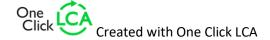
| Impact category | Unit | A1 | A2 | А3 | A1-A3 | A4 | A5 | B1 | B2 | В3 | В4 | В5 | В6 | В7 | C1 | C2 | С3 | C4 | D |
|----------------------------------|--------------|----------|----------|----------|----------|----------|----------|-----|-----|-----|-----|-----|-----|-----|----------|----------|----------|----------|-----------|
| Particulate matter | Incidence | 2,04E-07 | 1,77E-08 | 4,93E-07 | 7,15E-07 | 1,14E-08 | 2,86E-10 | MND | 0,00E+00 | 7,39E-10 | 3,07E-09 | 1,56E-10 | -2,55E-08 |
| Ionizing radiation ⁶⁾ | kBq U235e | 1,30E-01 | 1,45E-02 | 1,47E+01 | 1,49E+01 | 1,35E-02 | 2,85E-04 | MND | 0,00E+00 | 5,84E-04 | 2,80E-03 | 1,04E-04 | 7,70E-03 |
| Ecotoxicity (freshwater) | CTUe | 8,88E+01 | 2,82E+00 | 2,32E+02 | 3,24E+02 | 2,20E+00 | 5,44E-02 | MND | 0,00E+00 | 1,16E-01 | 1,14E+00 | 1,50E-02 | -1,63E+01 |
| Human toxicity, cancer | CTUh | 1,51E-08 | 8,50E-11 | 4,94E-09 | 2,01E-08 | 1,13E-10 | 1,38E-11 | MND | 0,00E+00 | 3,25E-12 | 3,48E-11 | 3,82E-13 | 6,23E-09 |
| Human tox. non-cancer | CTUh | 6,56E-08 | 2,58E-09 | 1,76E-07 | 2,45E-07 | 1,74E-09 | 7,49E-11 | MND | 0,00E+00 | 1,08E-10 | 1,56E-09 | 9,70E-12 | 3,69E-08 |
| SQP ⁷⁾ | - | 9,36E+00 | 2,05E+00 | 5,19E+01 | 6,33E+01 | 1,08E+00 | 2,47E-02 | MND | 0,00E+00 | 8,70E-02 | 5,05E-01 | 4,88E-02 | -4,62E+00 |

⁶⁾ EN 15804+A2 disclaimer for lonizing radiation, human health. This impact category deals mainly with the eventual impact of low-dose ionizing radiation on human health of the nuclear fuel cycle. It does not consider effects due to possible nuclear accidents, occupational exposure nor due to radioactive waste disposal in underground facilities. Potential ionizing radiation from the soil, from radon and from some construction materials is also not measured by this indicator; 7) SQP = Land use related impacts/soil quality.

USE OF NATURAL RESOURCES

| Impact category | Unit | A1 | A2 | А3 | A1-A3 | A4 | A5 | B1 | B2 | В3 | В4 | В5 | В6 | В7 | C1 | C2 | С3 | C4 | D |
|------------------------------------|------|----------|----------|----------|----------|----------|-----------|-----|-----|-----|-----|-----|-----|-----|----------|----------|----------|----------|-----------|
| Renew. PER as energy ⁸⁾ | MJ | 2,88E+00 | 3,56E-02 | 7,07E+01 | 7,36E+01 | 2,60E-02 | 3,48E-03 | MND | 0,00E+00 | 1,47E-03 | 4,45E-02 | 2,34E-04 | -1,13E+00 |
| Renew. PER as material | MJ | 0,00E+00 | 0,00E+00 | 1,43E+00 | 1,43E+00 | 0,00E+00 | -1,43E+00 | MND | 0,00E+00 | 0,00E+00 | 0,00E+00 | 0,00E+00 | 9,55E-01 |
| Total use of renew. PER | MJ | 2,88E+00 | 3,56E-02 | 7,21E+01 | 7,51E+01 | 2,60E-02 | -1,42E+00 | MND | 0,00E+00 | 1,47E-03 | 4,45E-02 | 2,34E-04 | -1,75E-01 |
| Non-re. PER as energy | MJ | 2,75E+01 | 3,12E+00 | 4,44E+02 | 4,75E+02 | 2,93E+00 | 3,37E-02 | MND | 0,00E+00 | 1,26E-01 | 2,51E-01 | 2,26E-02 | -5,39E+00 |
| Non-re. PER as material | MJ | 0,00E+00 | 0,00E+00 | 7,10E-02 | 7,10E-02 | 0,00E+00 | -7,10E-02 | MND | 0,00E+00 | 0,00E+00 | 0,00E+00 | 0,00E+00 | 3,89E-03 |
| Total use of non-re. PER | MJ | 2,75E+01 | 3,12E+00 | 4,44E+02 | 4,75E+02 | 2,93E+00 | -3,73E-02 | MND | 0,00E+00 | 1,26E-01 | 2,51E-01 | 2,26E-02 | -5,39E+00 |
| Secondary materials | kg | 2,22E-01 | 1,05E-03 | 6,00E-02 | 2,83E-01 | 1,18E-03 | 5,25E-05 | MND | 0,00E+00 | 4,13E-05 | 2,79E-04 | 4,92E-06 | 4,26E-01 |
| Renew. secondary fuels | MJ | 4,26E-04 | 1,27E-05 | 2,77E-02 | 2,82E-02 | 7,27E-06 | 2,77E-07 | MND | 0,00E+00 | 5,36E-07 | 1,45E-05 | 1,36E-07 | 8,79E-04 |
| Non-ren. secondary fuels | MJ | 0,00E+00 | 0,00E+00 | 0,00E+00 | 0,00E+00 | 0,00E+00 | 0,00E+00 | MND | 0,00E+00 | 0,00E+00 | 0,00E+00 | 0,00E+00 | 0,00E+00 |
| Use of net fresh water | m³ | 3,06E-02 | 3,58E-04 | 1,91E-01 | 2,21E-01 | 2,53E-04 | 3,22E-05 | MND | 0,00E+00 | 1,48E-05 | 1,47E-04 | 2,49E-05 | -1,70E-02 |

⁸⁾ PER = Primary energy resources.







END OF LIFE – WASTE

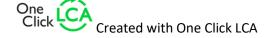
| Impact category | Unit | A1 | A2 | А3 | A1-A3 | A4 | A5 | B1 | B2 | В3 | В4 | В5 | В6 | В7 | C1 | C2 | С3 | C4 | D |
|---------------------|------|----------|----------|----------|----------|----------|----------|-----|-----|-----|-----|-----|-----|-----|----------|----------|----------|----------|-----------|
| Hazardous waste | kg | 1,10E+00 | 4,47E-03 | 7,45E-01 | 1,85E+00 | 4,08E-03 | 1,97E-04 | MND | 0,00E+00 | 1,81E-04 | 1,71E-03 | 0,00E+00 | -3,77E-01 |
| Non-hazardous waste | kg | 4,76E+00 | 6,94E-02 | 1,13E+02 | 1,18E+02 | 4,69E-02 | 3,81E-02 | MND | 0,00E+00 | 2,89E-03 | 5,45E-02 | 1,54E-01 | -1,25E+00 |
| Radioactive waste | kg | 5,66E-05 | 2,07E-05 | 3,50E-03 | 3,58E-03 | 2,01E-05 | 1,88E-07 | MND | 0,00E+00 | 8,30E-07 | 1,47E-06 | 0,00E+00 | -8,43E-07 |

END OF LIFE – OUTPUT FLOWS

| Impact category | Unit | A1 | A2 | А3 | A1-A3 | A4 | A5 | B1 | В2 | В3 | В4 | В5 | В6 | В7 | C1 | C2 | СЗ | C4 | D |
|--------------------------|------|----------|----------|----------|----------|----------|----------|-----|-----|-----|-----|-----|-----|-----|----------|----------|----------|----------|----------|
| Components for re-use | kg | 0,00E+00 | 0,00E+00 | 0,00E+00 | 0,00E+00 | 0,00E+00 | 0,00E+00 | MND | 0,00E+00 | 0,00E+00 | 0,00E+00 | 0,00E+00 | 0,00E+00 |
| Materials for recycling | kg | 0,00E+00 | 0,00E+00 | 6,55E-03 | 6,55E-03 | 0,00E+00 | 7,60E-02 | MND | 0,00E+00 | 0,00E+00 | 0,00E+00 | 0,00E+00 | 0,00E+00 |
| Materials for energy rec | kg | 0,00E+00 | 0,00E+00 | 0,00E+00 | 0,00E+00 | 0,00E+00 | 0,00E+00 | MND | 0,00E+00 | 0,00E+00 | 0,00E+00 | 0,00E+00 | 0,00E+00 |
| Exported energy | MJ | 0,00E+00 | 0,00E+00 | 0,00E+00 | 0,00E+00 | 0,00E+00 | 3,85E-01 | MND | 0,00E+00 | 0,00E+00 | 0,00E+00 | 0,00E+00 | 0,00E+00 |

ENVIRONMENTAL IMPACTS - EN 15804+A1, CML / ISO 21930

| Impact category | Unit | A1 | A2 | А3 | A1-A3 | A4 | A5 | B1 | B2 | В3 | B4 | B5 | В6 | В7 | C1 | C2 | СЗ | C4 | D |
|----------------------|-----------------------|----------|----------|----------|----------|----------|----------|-----|-----|-----|-----|-----|-----|-----|----------|----------|----------|----------|-----------|
| Global Warming Pot. | kg CO₂e | 2,63E+00 | 2,15E-01 | 1,68E+01 | 1,97E+01 | 2,18E-01 | 3,79E-03 | MND | 0,00E+00 | 8,59E-03 | 1,82E-02 | 1,33E-03 | -5,96E-01 |
| Ozone depletion Pot. | kg CFC-11e | 1,27E-07 | 3,77E-08 | 4,74E-07 | 6,39E-07 | 3,61E-08 | 3,16E-10 | MND | 0,00E+00 | 1,52E-09 | 1,85E-09 | 2,63E-10 | -2,74E-08 |
| Acidification | kg SO₂e | 1,02E-02 | 1,06E-03 | 6,30E-02 | 7,42E-02 | 3,82E-03 | 1,64E-05 | MND | 0,00E+00 | 2,80E-05 | 1,90E-04 | 5,83E-06 | -2,03E-03 |
| Eutrophication | kg PO ₄ ³e | 5,44E-03 | 1,95E-04 | 7,75E-02 | 8,32E-02 | 4,57E-04 | 1,34E-05 | MND | 0,00E+00 | 6,41E-06 | 6,27E-05 | 2,77E-05 | -9,99E-04 |
| POCP ("smog") | kg C₂H₄e | 1,16E-03 | 3,70E-05 | 2,75E-03 | 3,95E-03 | 1,02E-04 | 7,34E-07 | MND | 0,00E+00 | 1,14E-06 | 7,19E-06 | 3,33E-07 | -4,66E-04 |
| ADP-elements | kg Sbe | 4,28E-05 | 7,06E-07 | 5,77E-05 | 1,01E-04 | 4,70E-07 | 2,78E-08 | MND | 0,00E+00 | 2,95E-08 | 2,49E-06 | 1,91E-09 | -1,90E-05 |
| ADP-fossil | MJ | 2,77E+01 | 3,12E+00 | 4,44E+02 | 4,75E+02 | 2,93E+00 | 3,37E-02 | MND | 0,00E+00 | 1,26E-01 | 2,51E-01 | 2,26E-02 | -5,39E+00 |







ENVIRONMENTAL IMPACTS – GWP-GHG - THE INTERNATIONAL EPD SYSTEM

| Impact category | Unit | A1 | A2 | А3 | A1-A3 | A4 | A5 | B1 | В2 | В3 | В4 | В5 | В6 | В7 | C1 | C2 | С3 | C4 | D |
|-----------------------|---------|----------|----------|----------|----------|----------|----------|-----|-----|-----|-----|-----|-----|-----|----------|----------|----------|----------|-----------|
| GWP-GHG ⁹⁾ | kg CO₂e | 2,73E+00 | 2,18E-01 | 1,70E+01 | 2,00E+01 | 2,20E-01 | 3,83E-03 | MND | 0,00E+00 | 8,68E-03 | 1,85E-02 | 1,48E-03 | -6,40E-01 |

⁹⁾ This indicator includes all greenhouse gases excluding biogenic carbon dioxide uptake and emissions and biogenic carbon stored in the product as defined by IPCC AR 5 (IPCC 2013). In addition, the characterisation factors for the flows - CH4 fossil, CH4 biogenic and Dinitrogen monoxide - were updated in line with the guidance of IES PCR 1.2.5 Annex 1. This indicator is identical to the GWP-total of EN 15804:2012+A2:2019 except that the characterization factor for biogenic CO2 is set to zero.





VERIFICATION STATEMENT

VERIFICATION PROCESS FOR THIS EPD

This EPD has been verified in accordance with ISO 14025 by an independent, third-party verifier by reviewing results, documents and compliancy with reference standard, ISO 14025 and ISO 14040/14044, following the process and checklists of the program operator for:

- This Environmental Product Declaration
- The Life-Cycle Assessment used in this EPD
- The digital background data for this EPD

Why does verification transparency matter? Read more online. This EPD has been generated by One Click LCA EPD generator, which has been verified and approved by the EPD Hub.

THIRD-PARTY VERIFICATION STATEMENT

I hereby confirm that, following detailed examination, I have not established any relevant deviations by the studied Environmental Product Declaration (EPD), its LCA and project report, in terms of the data collected and used in the LCA calculations, the way the LCA-based calculations have been carried out, the presentation of environmental data in the EPD, and other additional environmental information, as present with respect to the procedural and methodological requirements in ISO 14025:2010 and reference standard.

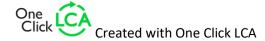
I confirm that the company-specific data has been examined as regards plausibility and consistency; the declaration owner is responsible for its factual integrity and legal compliance.

I confirm that I have sufficient knowledge and experience of construction products, this specific product category, the construction industry, relevant standards, and the geographical area of the EPD to carry out this verification.

I confirm my independence in my role as verifier; I have not been involved in the execution of the LCA or in the development of the declaration and have no conflicts of interest regarding this verification.

Sarah Curpen, as an authorized verifier acting for EPD Hub Limited. 27.04.2025









PORTFOLIO INCLUDED

The results above apply to the HDA-P(F) / HDA-T(F) portfolio:

| Material | Designation |
|----------|--------------------|
| 331544 | HDA-P M10x100/20 |
| 331546 | HDA-P M12x125/30 |
| 331547 | HDA-P M12x125/50 |
| | · |
| 331551 | HDA-P M16x190/60 |
| 331550 | HDA-P M16x190/40 |
| 339266 | HDA-P M20x250/100 |
| 339265 | HDA-P M20x250/50 |
| 412900 | HDA-PF M10x100/20 |
| 412902 | HDA-PF M12x125/50 |
| 412901 | HDA-PF M12x125/30 |
| 339360 | HDA-PF M16x190/60 |
| 339359 | HDA-PF M16x190/40 |
| 2050665 | HDA-PF M20x250/100 |
| 331545 | HDA-T M10x100/20 |
| 331549 | HDA-T M12x125/50 |
| 331548 | HDA-T M12x125/30 |
| 331553 | HDA-T M16x190/60 |
| 331552 | HDA-T M16x190/40 |
| 339268 | HDA-T M20x250/100 |
| 339267 | HDA-T M20x250/50 |
| 412903 | HDA-TF M10x100/20 |
| 412905 | HDA-TF M12x125/50 |
| 412904 | HDA-TF M12x125/30 |
| 339365 | HDA-TF M16x190/60 |
| 339364 | HDA-TF M16x190/40 |
| 2050666 | HDA-TF M20x250/50 |
| 2050667 | HDA-TF M20x250/100 |

